# Spatial Aptitude


Self Study


 When you are done with all the problems, check your answers against the Answer Key.


Source: Master the Mechanical Aptitude and Spatial Relations Test, 6th Edition, Mark Alan Stewart, Arco, 2004

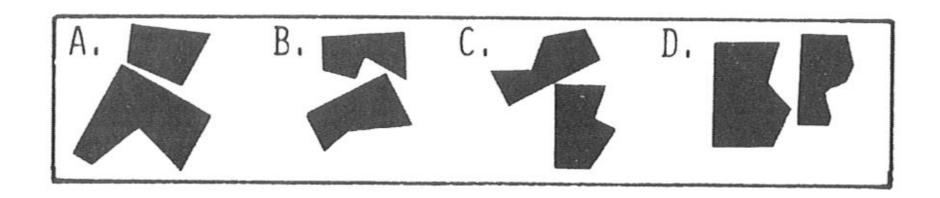
#### **Directions**


 Each question in this program consists of a numbered picture showing a solid shape and a set of four lettered cut up pattern pieces. For each question, choose the combination of cut-up pieces that, when put together, will make up the shape shown. Pieces may need to be turned around or turned over to make them fit.

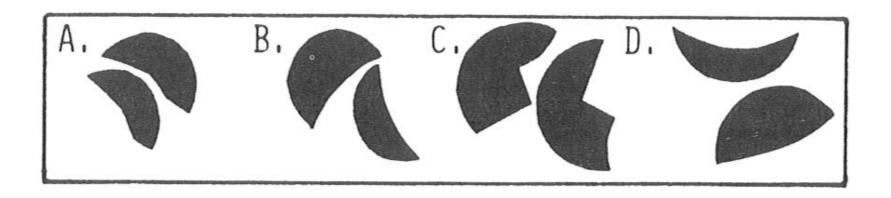





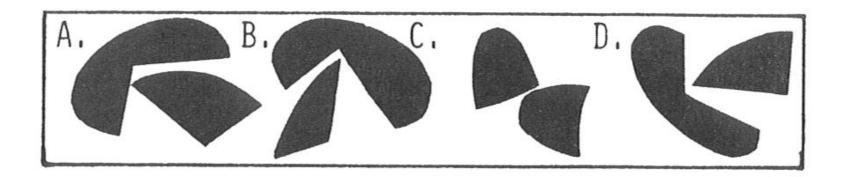





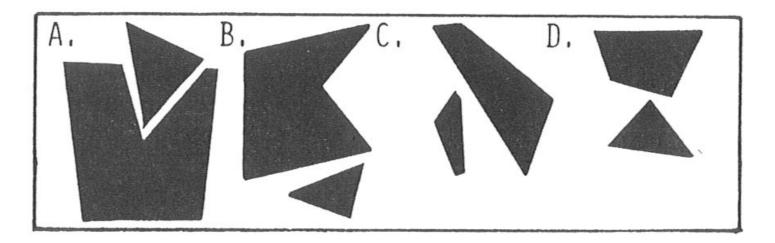


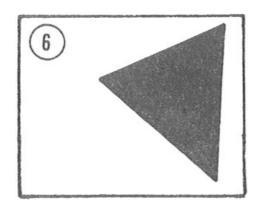


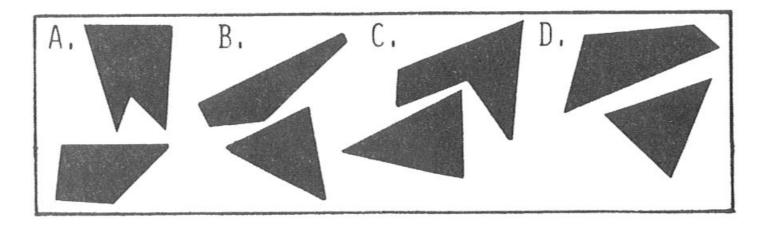











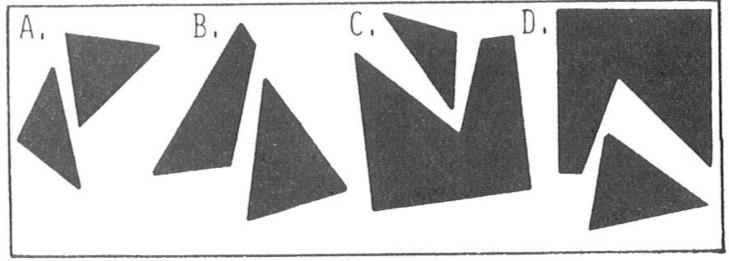












#### Answer Key

1. a

5. a

2. a

6. d

3. c

7. b

4. a

8. d

